



For Lease

Available Space: 50,739 SF - lease pending

Asset Class: 1 Story - freestanding retail

Ceiling Height: 24-33' to metal deck

Dimensions: 207' to 227' (max contiguous)

Parking: 289 spaces available

Prior Tenant: Sports Authority Lease Type: Triple Net

Loading: 2 docks, on grade

Pylon: Yes

Possession Date: Immediate

Property Highlights

- Flagship Opportunity: Join a premier Shopping Center anchored by IKEA®, ranked in the top 1% of furniture and home furnishing retailers for total annual visitors nationwide. (Placer.ai)
- Prime Location: Centrally positioned at the crossroads of Route 4, Route 17, and the Garden State Parkway, the trade area extends beyond the NYC Metro, attracting international travelers and tourists.
- Super-Regional Retail Hub: Neighbored by landmark shopping destinations, with cross-access to Westfield's Garden State Plaza - 14.4M annual visitors (Ranked #1 most visited mall in NJ, #30 nationwide).
- High Visibility: Prominent signage opportunities, including a pylon and facade facing Route 4.

Nearby Retailers



Demographics 5-mile radius



213.866



\$142,616

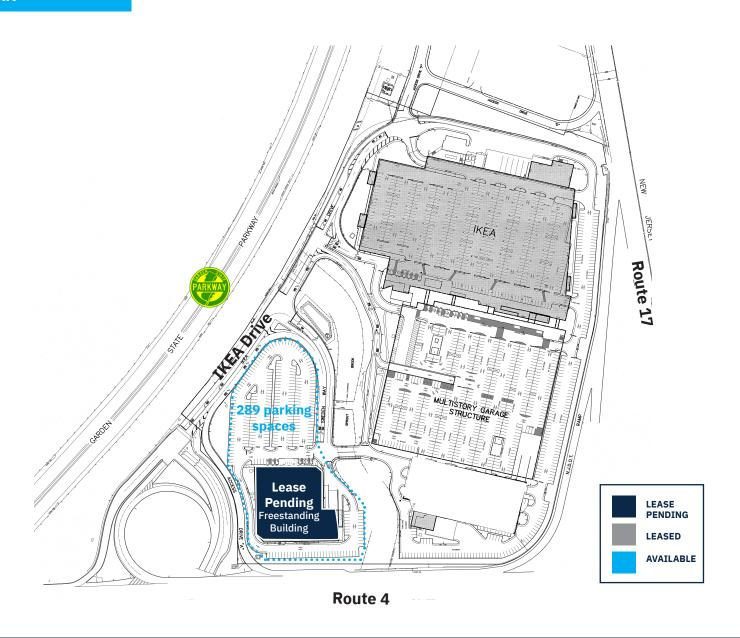


Source: sitesusa.com

50,739 SF FREESTANDING BUILDING FOR LEASE | 200 IKEA DRIVE



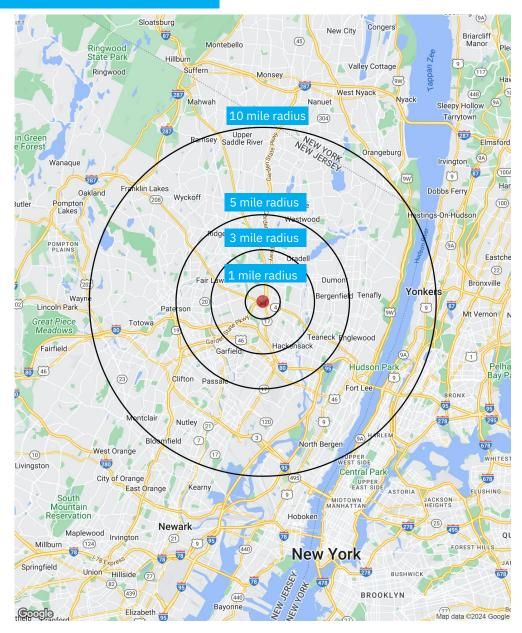
SITE PLAN



50,739 SF FREESTANDING BUILDING FOR LEASE | 200 IKEA DRIVE



DEMOGRAPHICS



1 MILE RADIUS

| Population 8,568 | Avg. Household Income \$179,771 |
|---------------------------------|---------------------------------|
| Households 3,076 | Total Businesses 968 |
| Med. Household Income \$119,308 | Total Employees 13,108 |
| College Degree (B.A. +) 3,204 | Daytime Population 14,341 |

3 MILE RADIUS

| Population 166,692 | Avg. Household Income \$157,845 |
|---------------------------------|---------------------------------|
| Households 62,889 | Total Businesses 8,626 |
| Med. Household Income \$120,841 | Total Employees 96,893 |
| College Degree (B.A. +) 58,254 | Daytime Population 115,864 |
| Med. Household Income \$120,841 | Total Employees 96,893 |

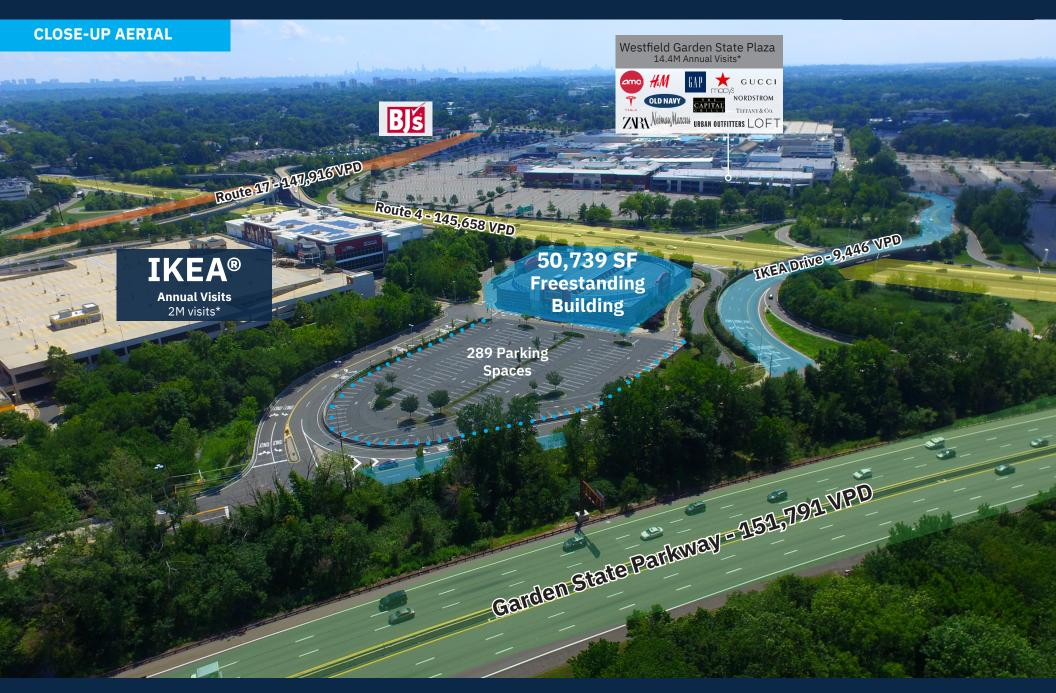
5 MILE RADIUS

| Population 609,284 | Avg. Household Income \$142,616 |
|--|-----------------------------------|
| Households 213,866 | Total Businesses 28,224 |
| Med. Household Income \$110,104 | Total Employees 246,456 |
| College Degree (B.A. +) 165,621 | Daytime Population 306,386 |

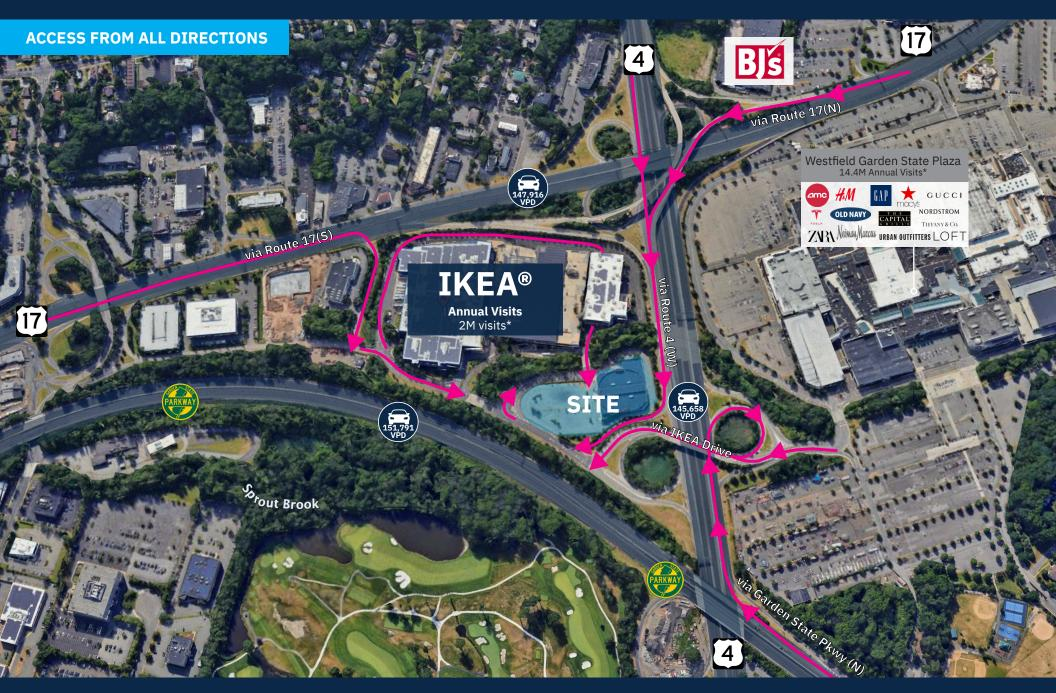
10 MILE RADIUS

| Population 2.15 M | Avg. Household Income \$144,754 |
|--|---------------------------------|
| Households 799,469 | Total Businesses 84,885 |
| Med. Household Income \$104,378 | Total Employees 765,508 |
| College Degree (B.A. +) 637,474 | Daytime Population 1.01 M |









50,739 SF FREESTANDING BUILDING FOR LEASE | 200 IKEA DRIVE



PHOTO GALLERY

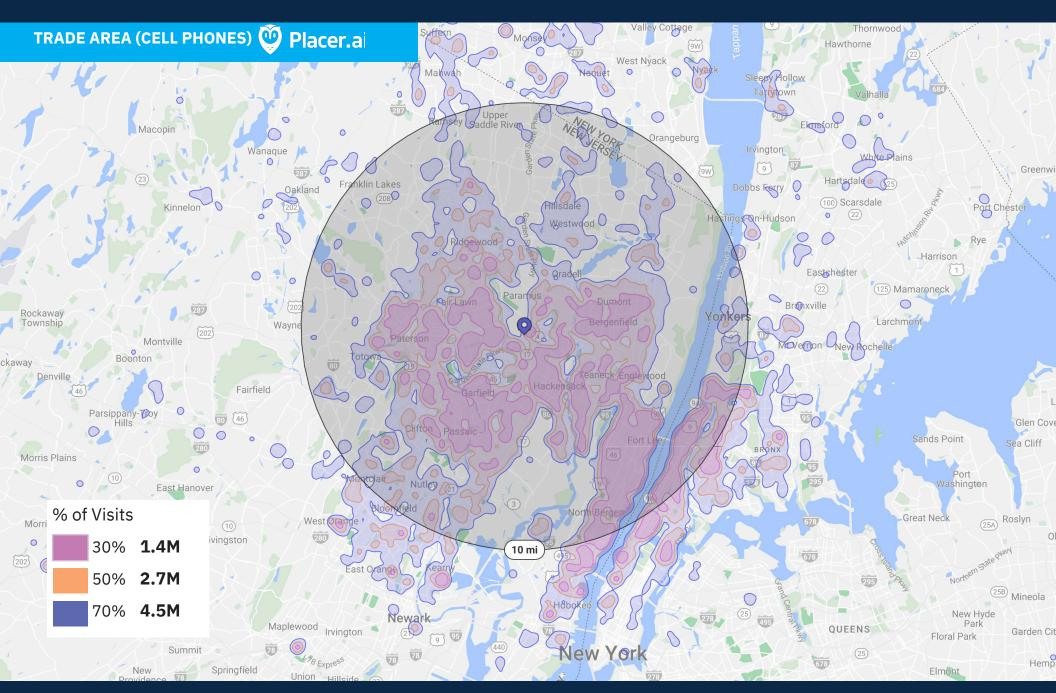
















CONTACT EXCLUSIVE AGENTS

ED VASCONCELLOS

Leasing Representative

t. 908.226.5290 m. 856.912.4863 evasconcellos@levinmgt.com

VANESSA KELTY

Senior Leasing Representative

t. 908.226.5269 m. 609.972.1385 vkelty@levinmgt.com



Main Office

975 US Highway 22 North Plainfield, NJ 07060 800.488.0768

levinmgt.com | 70 YEARS