1006 US HIGHWAY 46 | CLIFTON, NJ 07013









Available Space

24,000 SF - Junior Anchor Space (former Big Lots)

Property Highlights

- Clifton Plaza is home to a diverse lineup of retail, restaurant, and service tenants, plus a freestanding Blink Fitness.
- Strategically located on **Highway 46 westbound**, attracting **1.5 million annual visits.***
- Exciting New Openings: New Jersey Eyes, a luxury nail salon, a hair salon and Subzi Mandi Farmer's Market.
- The average household income (AHHI) within 1 mile exceeds \$187K.
- Close to Route 3 and the Garden State Parkway, ensuring easy access.
- \bullet Attractive Co-Broker Incentives: 5% commission up to 15K SF and 4% commission for 15,001 SF up to 40K SF

Retailers

verizon DOLLAR TREE blinks

SALLY
GameStop

Average Daily Traffic

45,147 Highway 46 **102,811** Route 3 **7,597** Valley Road

Demographics

5-mile radius









641,595 22 POPULATION HOL \$134,726

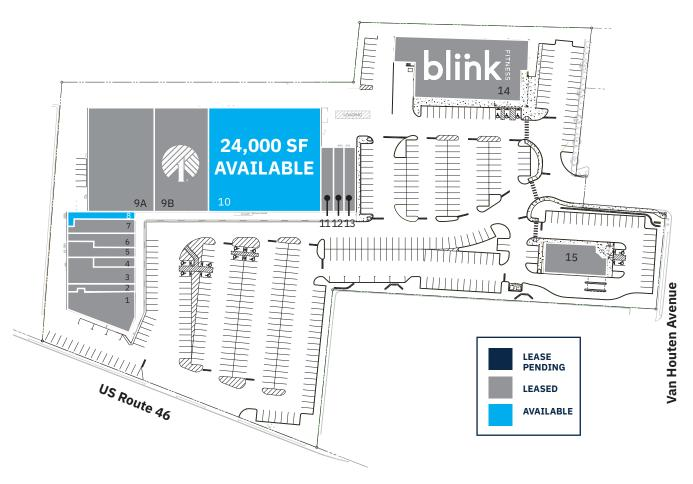
282,253
DAYTIME POPULATION

Source: sitesusa.com

1006 US HIGHWAY 46 | CLIFTON, NJ 07013



SITE PLAN



TENANT ROSTER				
	1	Work-n-Gear	3,247	
	2	GameStop	1,629	
	3	Dunkin	3,167	
	4	Epic Unisex Salon	850	
	5	Verizon	2,365	
	6	Field Liquors	2,135	
	7	New Jersey Eyes	1,950	
	0	A 1 - 1 - 1 - 1	4 500	
	8	Available	1,532	
	9A	Subzi Mandi Farmer's Market	1,532 16,000	
	9A	Subzi Mandi Farmer's Market	16,000	
	9A 9B	Subzi Mandi Farmer's Market Dollar Tree	16,000 14,166	
	9A 9B 10	Subzi Mandi Farmer's Market Dollar Tree Available - Junior Anchor	16,000 14,166 24,000	
	9A 9B 10 11	Subzi Mandi Farmer's Market Dollar Tree Available - Junior Anchor Bruno's Pizza	16,000 14,166 24,000 2,110	
	9A 9B 10 11	Subzi Mandi Farmer's Market Dollar Tree Available - Junior Anchor Bruno's Pizza Sally Beauty Supply	16,000 14,166 24,000 2,110 1,421	

1006 US HIGHWAY 46 | CLIFTON, NJ 07013

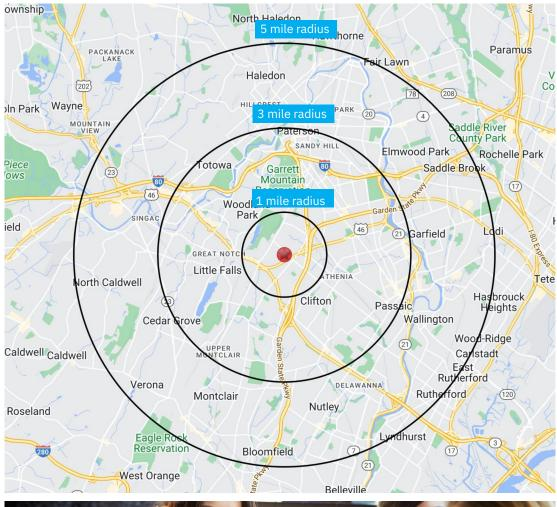


DEMOGRAPHICS

2010-2020 Census, 2024 Estimates	1 mile radius	3 mile radius	5 mile radius
Population	15,639	242,340	641,595
Households	6,162	81,696	227,453
Average Household Income	\$199,121	\$128,553	\$134,726
Projected Average Household Income (2029)	\$217,159	\$137,080	\$141,920
Median Household Income	\$136,722	\$95,798	\$100,626
Total Businesses	642	10,561	27,168
Total Employees	5,565	79,102	214,303
Daytime Population	6,812	101,501	282,253
Total Annual Household Expenditure	\$735.28 M	\$6.89 B	\$19.85 B
HH Income \$200K or more	1,815	11,867	39,476
College Degree + (Bachelor Degree or Higher)	5,109	48,971	152,330

Source: sitesusa.com







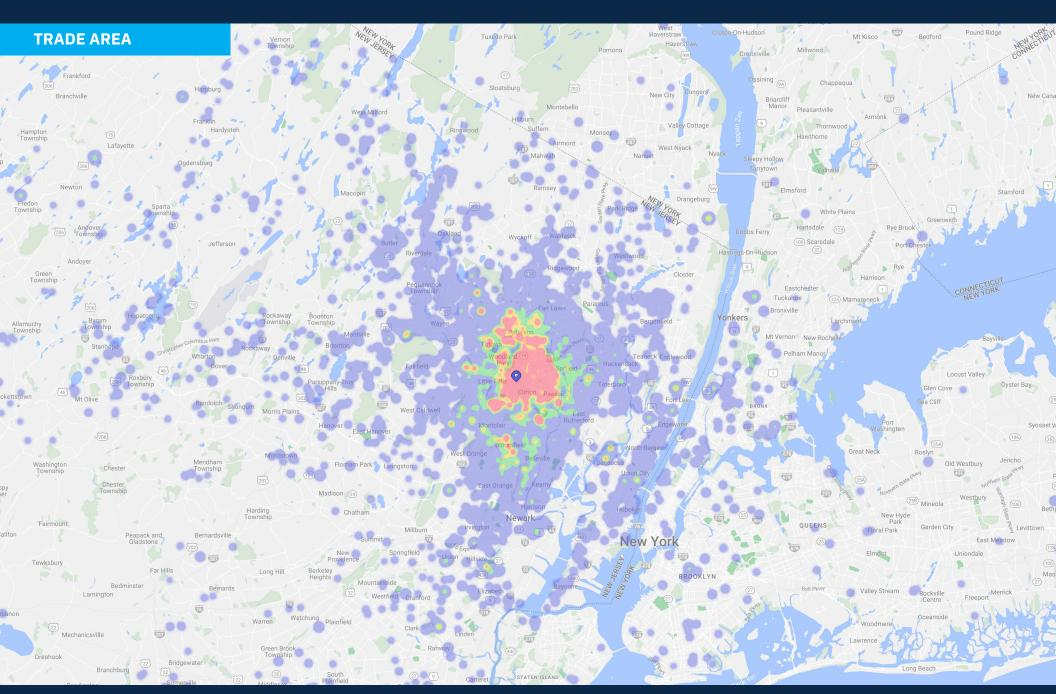
1006 US HIGHWAY 46 | CLIFTON, NJ 07013





1006 US HIGHWAY 46 | CLIFTON, NJ 07013





CONTACT EXCLUSIVE AGENT

VANESSA KELTY

Senior Leasing Representative

t. 908.226.5269 m. 609.972.1385 vkelty@levinmgt.com



Main Office

975 US Highway 22 North Plainfield, NJ 07060 800.488.0768

levinmgt.com | 70 YEARS