1701 US 22 | WATCHUNG, NJ 07069









Available Spaces

+/- 1,200 up to 50,000 SF;

8,200 SF Existing 2nd Gen Restaurant Pad Site (former Fridays)

Property Highlights

- Multimillion-Dollar Redevelopment: Transforming the 419,935 SF shopping center with modern upgrades.
- New 72,000 SF ShopRite Now Open: Prime location on US 22 ensures high visibility and accessibility.
- Ongoing Enhancements: Modern infrastructure improvements, including updated facades, inviting common areas, beautiful landscaping, and EV charging stations.
- New Tenants on the Horizon: Multiple leases pending, including a new restaurant on the pad site. KidStrong and Planet Fitness coming soon!
- Thriving Retail Corridor: Located on Route 22, a booming retail hub with increasing consumer traffic and significant growth.
- Established Retail Destination: Long-time Somerset County hub with 2.8 million annual visits.
- Centrally Located: Easy access to major highways, including US 22 and I-78.
- Pylon Signage Available: Maximize visibility with prominent signage on Route 22.
- Co-brokers: 5% commission up to 15K SF and 4% commission for 15,001 SF up to 40K SF.

Retailers



Average Daily Traffic

50,515 US 22 **16,062** Park Avenue **11,502** New Providence Road

Demographics

5-mile radius



255,591 88,341 HOUSEHOLD



\$211,502 VERAGE HH INCOME

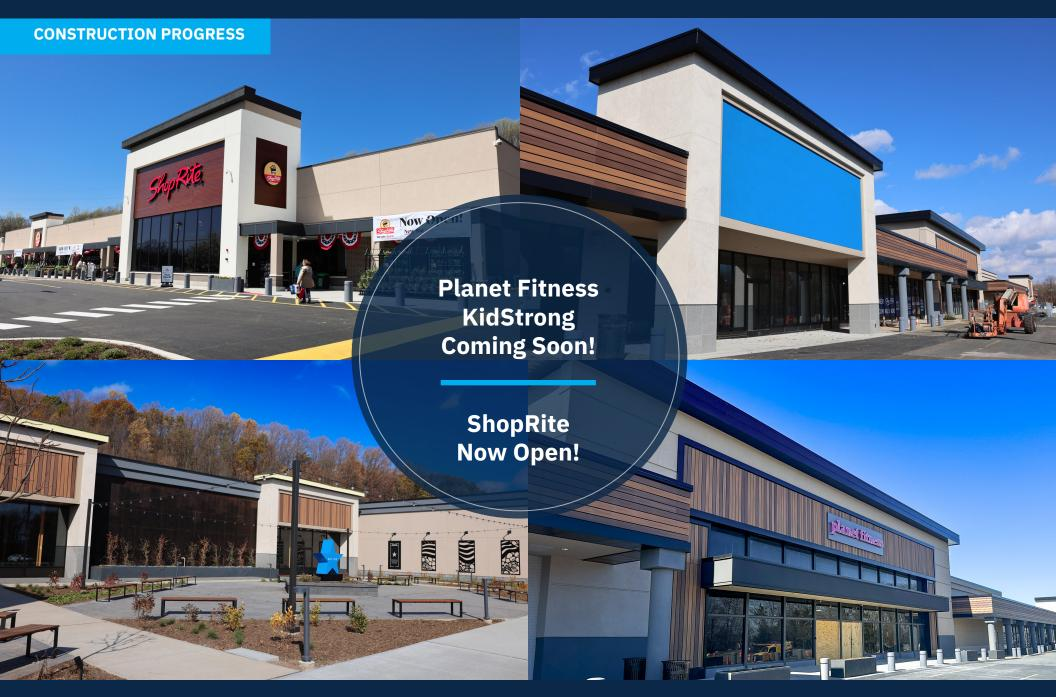


132,010
DAYTIME POPULATIO

Source: sitesusa.com

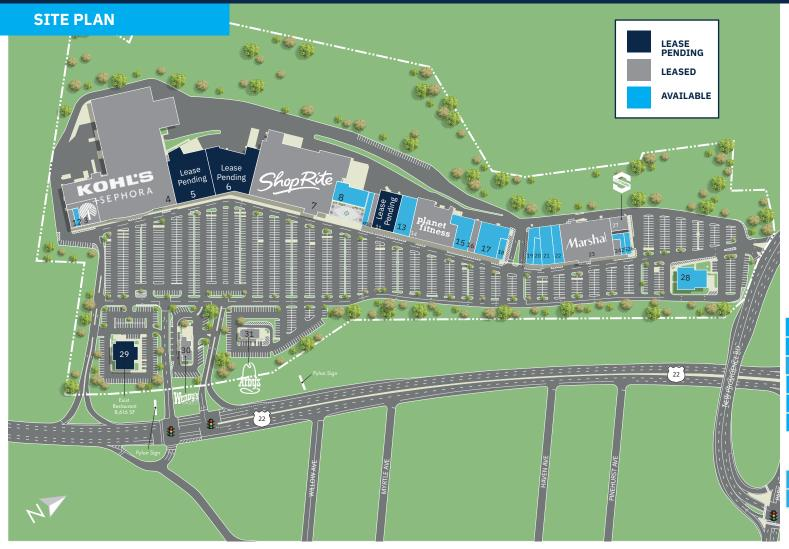
1701 US 22 | WATCHUNG, NJ 07069





Blue Star Shopping Center 1701 US 22 | WATCHUNG, NJ 07069





TEI	SF	
1	Roma Salon	1,066
2	Available	1,222
3	Dollar Tree	10,268
4	Kohl's + Sephora	125,445
5	Lease Pending	27,000
6	Lease Pending	26,495
7	New ShopRite Opening soon!	72,000
8	Available	8,250
9	Available	1,950
10	Five Guys	2,543
11/12	Lease Pending	10,037
13	Available	10,051
14	Planet Fitness Opening soon!	21,850
15	Available	7,855
16	Hand & Stone Spa	3,120
16 17	Hand & Stone Spa Available	3,120 11,047
	•	,
17	Available	11,047
17 18	Available Available	11,047 2,025
17 18 19	Available Available Available	11,047 2,025 4,072
17 18 19 20	Available Available Available Available	11,047 2,025 4,072 1,649
17 18 19 20 21	Available Available Available Available Available	11,047 2,025 4,072 1,649 7,234
17 18 19 20 21 22	Available Available Available Available Available Available Available	11,047 2,025 4,072 1,649 7,234 4,191
17 18 19 20 21 22 23	Available Available Available Available Available Available Available Marshalls-coming available!	11,047 2,025 4,072 1,649 7,234 4,191 27,000
17 18 19 20 21 22 23 24	Available Available Available Available Available Available Available Marshalls-coming available! One Main Financial	11,047 2,025 4,072 1,649 7,234 4,191 27,000 1,751
17 18 19 20 21 22 23 24 25	Available Available Available Available Available Available Available Marshalls-coming available! One Main Financial Available	11,047 2,025 4,072 1,649 7,234 4,191 27,000 1,751 1,889
17 18 19 20 21 22 23 24 25 26	Available Available Available Available Available Available Available Marshalls-coming available! One Main Financial Available Available	11,047 2,025 4,072 1,649 7,234 4,191 27,000 1,751 1,889
17 18 19 20 21 22 23 24 25 26 27	Available Available Available Available Available Available Available Marshalls-coming available! One Main Financial Available KidStrong Opening soon!	11,047 2,025 4,072 1,649 7,234 4,191 27,000 1,751 1,889 1,825 2,992
17 18 19 20 21 22 23 24 25 26 27 28	Available Available Available Available Available Available Available Marshalls-coming available! One Main Financial Available KidStrong Opening soon! Available - Restaurant Pad Site	11,047 2,025 4,072 1,649 7,234 4,191 27,000 1,751 1,889 1,825 2,992 8,200

1701 US 22 | WATCHUNG, NJ 07069

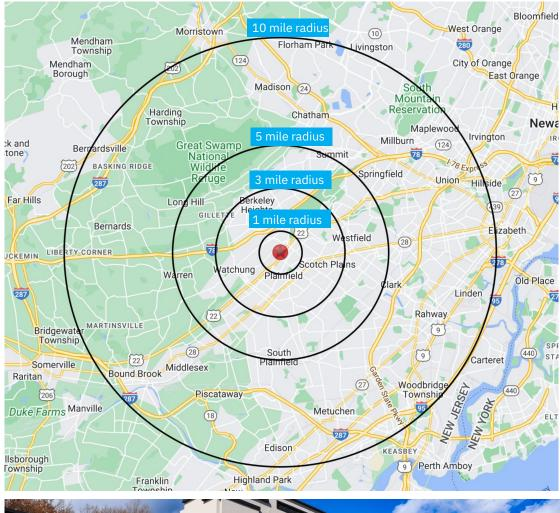


DEMOGRAPHICS

2010-2020 Census, 2024 Estimates	1 mile radius	3 mile radius	5 mile radius
Population	10,337	111,088	255,591
Households	3,718	37,416	88,341
Average Household Income	\$174,387	\$195,359	\$211,502
Projected Average Household Income (2028)	\$188,083	\$215,922	\$233,027
Median Household Income	\$126,276	\$148,330	\$154,122
Total Businesses	621	3,755	8,737
Total Employees	4,670	42,100	86,159
Daytime Population	6,470	61,426	132,010
Total Annual Household Expenditure	\$398.51 M	\$4.40 B	\$11.11 B
HH Income \$200K or more	895	11,590	30,026
College Degree + (Bachelor Degree or Higher)	2,966	37,861	95,085

Source: sitesusa.com

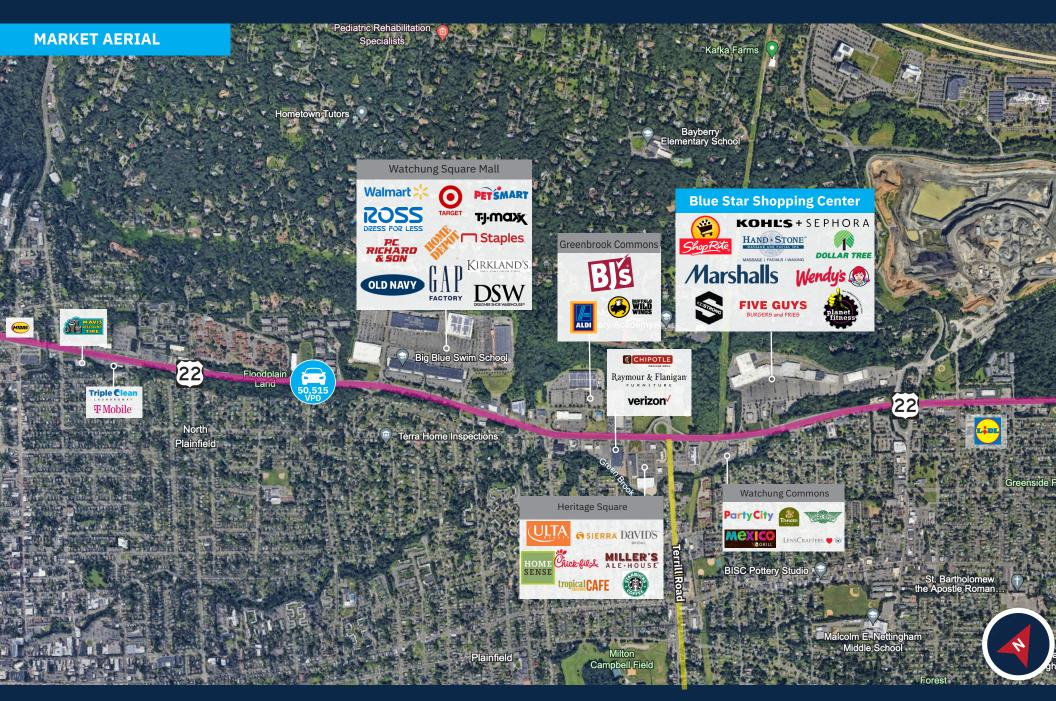






1701 US 22 | WATCHUNG, NJ 07069





CONTACT EXCLUSIVE AGENT

E.J. MOAWAD

Senior Leasing Representative

t. 908.226.5266 m. 201.705.3721 emoawad@levinmgt.com



Main Office

975 US Highway 22 North Plainfield, NJ 07060 800.488.0768

levinmgt.com | 70 YEARS