1701 US 22 WATCHUNG, NJ 07069





#### Multimillion-dollar redevelopment underway!



New 72,000-SF ShopRite Grand Opening Planned for Spring.



### **Available Spaces**

+/- 1.200 up to 50.000 SF: 8.200 SF Existing 2nd Gen Restaurant Pad Site

### **Property Highlights**

• Multimillion-Dollar Redevelopment: Transforming the 419,935 SF shopping center with modern upgrades.

• New 72,000 SF ShopRite: Grand opening this Spring! Construction is in its final phase while the existing store remains open. Prime location on US 22 ensures high visibility and accessibility.

 Ongoing Enhancements: Modern infrastructure improvements, including updated facades, inviting common areas, beautiful landscaping, and EV charging stations.

• New Tenants on the Horizon: Multiple leases pending, including a new restaurant on the pad site. KidStrong and Planet Fitness are coming soon!

• Thriving Retail Corridor: Located on Route 22, a booming retail hub with increasing consumer traffic and significant growth.

• Established Retail Destination: Long-time Somerset County hub with 2.8 million annual visits.

• Centrally Located: Easy access to major highways, including US 22 and I-78.

• Pylon Signage Available: Maximize visibility with prominent signage on Route 22. Co-brokers: 5% commission up to 15K SF and 4% commission for 15.001 SF up to 40K SF.

#### **Retailers**



**Average Daily Traffic** 50.515 US 22 16,062 Park Avenue 11,502 New Providence Road

**Demographics** 5-mile radius



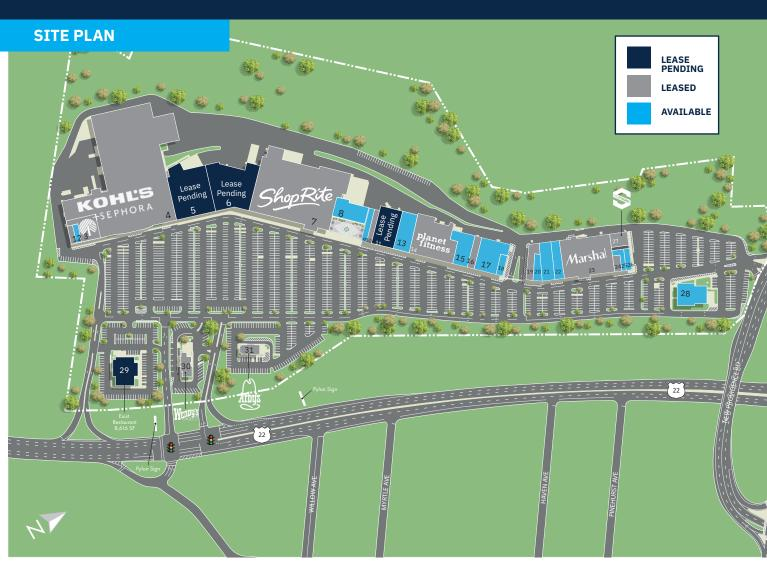
Source: sitesusa.com



### **CONSTRUCTION PROGRESS**



## LEVIN MANAGEME



	TE	NANT ROSTER	SF
	1	Roma Salon	1,066
	2	Available	1,222
	3	Dollar Tree	10,268
	4	Kohl's + Sephora	125,445
	5	Lease Pending	27,000
	6	Lease Pending	26,495
	7	New ShopRite [ECD Spring 2025]	72,000
	8	Available	8,250
	9	Available	1,950
	10	Five Guys	2,543
	11/12	Lease Pending	10,037
	13	Available	10,051
/	14	Planet Fitness <b>Opening soon!</b>	21,850
	15	Available	7,855
	16	Hand & Stone Spa	3,120
	17	Available	11,047
	18	Available	2,025
	19	The Children's Place	4,072
	20	Available	1,649
	21	Available	7,234
	22	Available	4,191
	23	Marshalls-coming available!	27,000
/	24	One Main Financial	1,751
	25	Available	1,889
PARPL	26	Available	1,825
	27	KidStrong Opening soon!	2,992
ĺ	28	Available - Restaurant Pad Site	8,200
	29	New Restaurant to be announced!	8,500
	30	Wendy's	2,911
	31	Arby's	4 000

1701 US 22 | WATCHUNG, NJ 07069

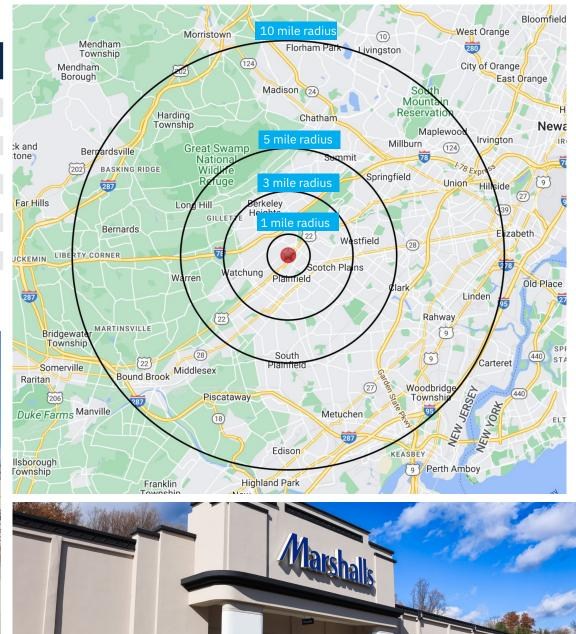
## 

### DEMOGRAPHICS

2010-2020 Census, 2024 Estimates	1 mile radius	3 mile radius	5 mile radius
Population	10,337	111,088	255,591
Households	3,718	37,416	88,341
Average Household Income	\$174,387	\$195,359	\$211,502
Projected Average Household Income (2028)	\$188,083	\$215,922	\$233,027
Median Household Income	\$126,276	\$148,330	\$154,122
Total Businesses	621	3,755	8,737
Total Employees	4,670	42,100	86,159
Daytime Population	6,470	61,426	132,010
Total Annual Household Expenditure	\$398.51 M	\$4.40 B	\$11.11 B
HH Income \$200K or more	895	11,590	30,026
College Degree + (Bachelor Degree or Higher)	2,966	37,861	95,085

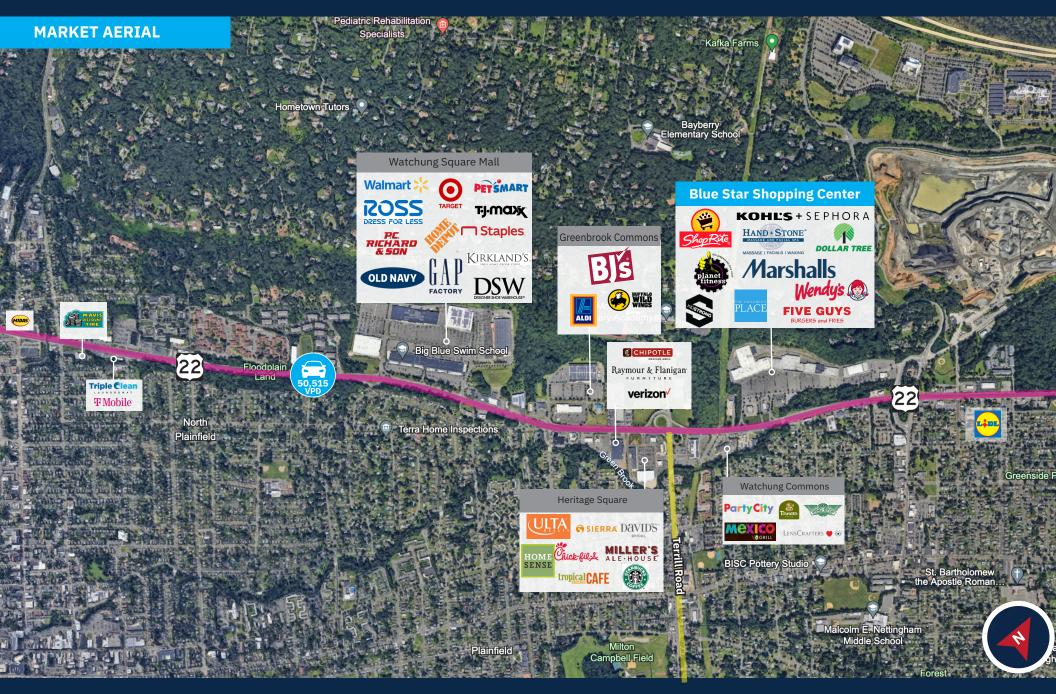
#### Source: sitesusa.com





1701 US 22 | WATCHUNG, NJ 07069

# 



### **CONTACT EXCLUSIVE AGENT**

## E.J. MOAWAD

## **Senior Leasing Representative**

t. 908.226.5266 m. 201.705.3721 emoawad@levinmgt.com



Main Office 975 US Highway 22 North Plainfield, NJ 07060 800.488.0768 levinmgt.com | 70 YEARS

All information is furnished without any warranty, representation or agreement and is subject to errors, omissions, changes or withdrawal without notice. The reader is responsible for verifying any information. Licensed Real Estate Broker.